CHAMPION®

HOME BUILDERS





OPTIONS

Scan to take our 'Tour of Excellence' - Welcome to Topeka!





D23 ELEVATION W/ OPTIONAL SHAKE SIDING (PORCH ONSITE BY OTHERS)



M26 ELEVATION (20' DORMER KIT IS SHIPPED LOOSE FOR ONSITE BUILD) W/ OPTIONAL VERTICAL BOARD, BATTEN & CORBELS





DOUBLE DORMER W/ 10' FAUX BUMP OUT "D3"



D24 ELEVATION 10'DROP EAVE DORMER W/ 6" BUMP OUT (PORCH ONSITE BY OTHERS)



4A ELEVATION





X8 DORMER

X11 DORMER X6 DORMER VERTICAL BOARD AND BATTEN









X5 DORMER & CORBELS





8' PORCH (VBP)

Relaxing PORCHES



HALF PORCH

Exterior DOORS



6 PANEL RESIDENTIAL DOOR



CRAFTSMAN FRONT DOOR



9 LITE RESIDENTIAL DOOR



PATIO DOOR

Valance onsite by others

16" X 60" TRANSOM WINDOW

PLANTATION SHUTTERS

24"X 48" W/ OPTIONAL

32" X 52" MINI PICTURE WINDOW

30" X 42" FIXED PICTURE WINDOW

PICTURE WINDOW

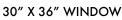
36" X 66" FIXED

8" X 30" TRANSOM WINDOW

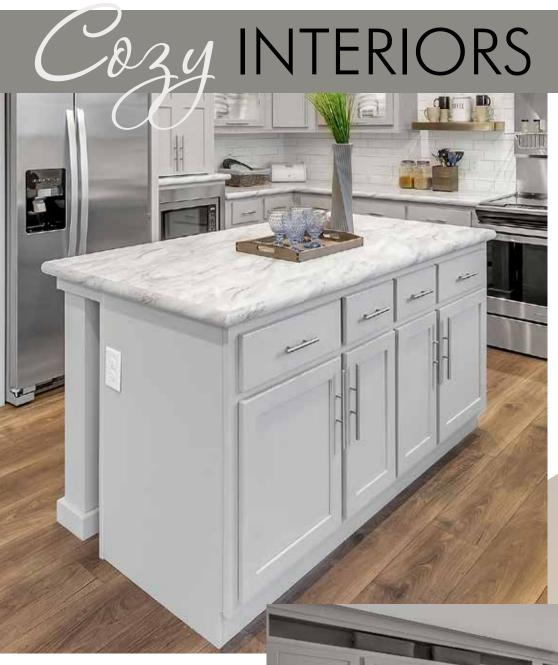












012 ISLAND W/ LEGS

Shown w/optional drawers over doors



DRAWERS OVER DOORS



071 ISLAND





085 ISLAND

Welcome to the Islands



081 KITCHEN ISLAND

BLACK CABINET DOOR HANDLES



Parties.

083 ISLAND





96" HUTCH W/ BARN DOORS

LARGE BUTLER PANTRY (BP01)

Plenty of Pots & Pans





POT & PAN DRAWERS

093 HUTCH



ARCH WALK-WAY WITH COLUMNS

Make an Entrance



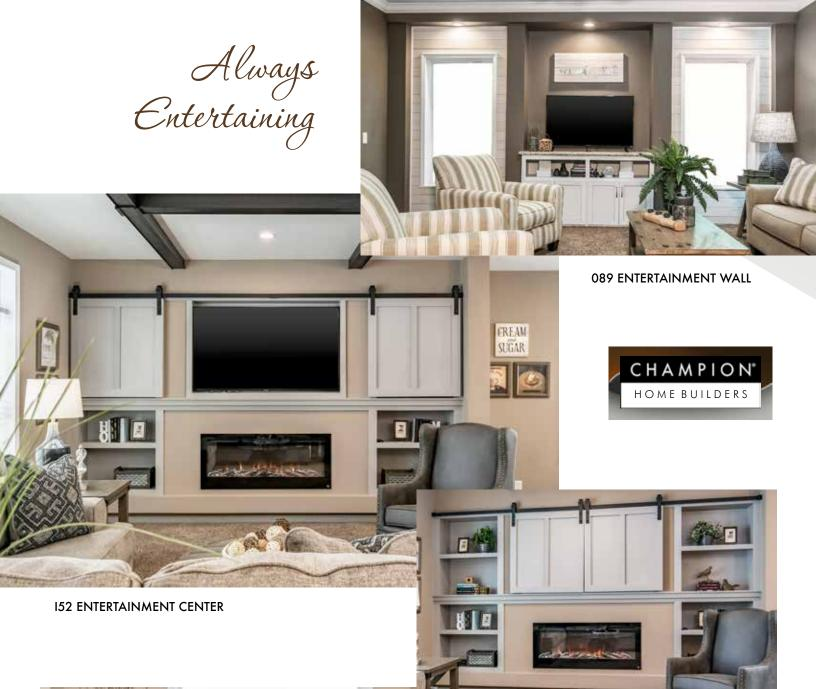
SUMMIT DESK



SHIP LAP ACCENT



073 DESK






152 ENTERTAINMENT CENTER W/ CLOSED BARN DOORS



133" ENTERTAINMENT CENTER



WOOD BEAMS





2 TIER SOFFIT WITH CAN LIGHTS



GRAND TRAY (REQUIRES 9' SIDEWALL



36" VANITY W/ BANK OF DRAWERS

TRI VIEW MEDICINE CABINET



006 LINEN CABINET

Vanity Fair



LINEN OVER COMMODE



097 FLOATING VANITY



FLOATING BATHROOM VANITY - VBP



SINGLE VIEW MEDICINE CABINET

Interior DOORS



DOUBLE BARN DOOR



SINGLE BARN DOOR



2 PANEL INTERIOR DOORS



BI FOLD METAL DOORS

ExtraordinarsTORAGE



CLOSET ORGANIZER - VBP





074 HALF STACK LINEN CABINET

036 BENCH



075 CLOSET ORGANIZER & SHIRT & SKIRT

008 PANTRY CABINET



033 HALL TREE



034 HALL TREE

48" CUBBIES



WIRE SHELF OVER WASHER/ DRYER

WASHER/DRYER OVERHEAD CABINETS



Everything including the Kitchen Sink



METAL KITCHEN FAUCET



ULTIMATE KITCHEN 3 FARM SINK

and a Hood



ULTIMATE KITCHEN 2 FARM SINK



EURO RANGE HOOD

Relaxing RADIANT SPA



RADIANT SPA

- Agile Panel Shower W/ 2 Sided Glass Shower Tower
- 8" Corner Shelf
- Free Standing Tub & Tub Faucet
- 98" Vanity W/ Lav Tower
 2 Square Lav Bowls W/
- Single Lever Euro Faucets
- 2 2-Arm Bath Vanity Lights
- Framed Mirror
- Three 24X48 Windows W/ Plantation Shutters

CHAMPION^{*}

- Built-In Cabinets
- Cantilever Bump Out
- Uk2 6″ Handles

FULL WALL UNDER CABINETS SUBWAY TILE



Backsplash



FULL WALL UNDER CABINETS CERAMIC TILE



2 ROWS OF SUBWAY TILE



SUBWAY TILE FROM RANGE HOOD TO CEILING







SUITE RETREAT TUB



Mirror Mirror ...



LED MIRRORS



3 SIDED AGILE SHOWER W/ BARN SLIDING DOOR



60" FIBERGLASS SHOWER



STAND ALONE TUB



3 SIDED CERAMIC SHOWER W/ BARN SLIDING DOOR

SERENITY SHOWER W/ STANDARD FULL WALL





STANDARD 60" TUB/SHOWER

48" X 72" 3-SIDED CERAMIC SHOWER W/ BARN SLIDING DOOR



SHOWER WAND (INCLUDED W/ SERENITY SHOWER)



SERENITY SHOWER W/ OPTIONAL 1/2 GLASS





STANDARD LAV FAUCETS



METAL LAV FAUCETS





FRAMED MIRRORS AND FURNITURE STYLE VANITY



SQUARE SINK INCLUDES EURO FAUCET

EURO FAUCET

22

Upgraded APPLIANCES



21CF STAINLESS STEEL SXS REFRIGERATOR



25CF STAINLESS STEEL FRENCH DOOR REFRIGERATOR



21 CF BLACK STAINLESS STEEL SXS REFRIGERATOR



21CF SXS BLACK REFRIGERATOR





18CF STANDARD REFRIGERATOR

*Champion reserves the right to substitute models as needed without notice

What's Cookin'?



BLACK STANDARD ELECTRIC RANGE



BLACK SELF CLEAN SMOOTH TOP ELECTRIC RANGE



BLACK SELF CLEAN GAS RANGE



BLACK STANDARD CLEAN GAS RANGE



STAINLESS STEEL SELF CLEAN GAS RANGE



STAINLESS STEEL SMOOTH TOP ELECTRIC RANGE



BLACK STAINLESS STEEL SMOOTH TOP ELECTRIC RANGE



BLACK STAINLESS STEEL SELF CLEAN GAS RANGE





STAINLESS STEEL OVER THE RANGE MICROWAVE (AVAILABLE AS BUILT IN)



BLACK OVER THE RANGE MICROWAVE



BLACK GAS COOKTOP



BLACK ELECTRIC COOKTOP



BLACK STAINLESS STEEL OVER THE RANGE MICROWAVE (AVAILABLE AS BUILT IN)



STAINLESS STEEL BUILT IN WALL OVEN



STAINLESS STEEL SLIDE IN RANGE





Wash and Dry



STAINLESS STEEL DISHWASHER



BLACK STAINLESS STEEL DISHWASHER





1/3 HP CONTINUOUS FEED GARBAGE DISPOSAL



WHITE WASHER

WHITE ELECTRIC DRYER

Down the Drain



Light Em Up



UNDER CABINET LIGHTING

EXTERIOR LANTERN



11" 2 BULB CEILING LIGHT



3 BULB STRIP LIGHT



2 ARM VANITY LIGHT



SEEDY GLASS STEM LIGHT



ARCTIC FLURRY STEM LIGHT



CHANDELIER







308 Sheridan Drive • PO Box 95 • Topeka, IN 46571 www.championhomes.com

> Due to continuous product development and improvement, specifications and materials are subject to change without notice or obligation. Exterior images may be artist renderings and are not intended to be an accurate representation of the home. Renderings and photos may be shown with optional features or third party additions.